# **Galaxy Formation**

Carlton Baugh Institute for Computational Cosmology Durham University ICTP Summer School on Cosmology Trieste 2012

# Galaxy formation: key questions and points

- What do we know observationally?
- Galaxy formation in a cosmological context
- Why do we need "complicated" models?
- What physics do we need to worry about?
- How do we model galaxy formation?
- What have we learnt so far?
- Outstanding problems





# **Outline of lectures**

- Lecture 1: The Universe of galaxies; a simple model of hierarchical galaxy formation
- Lecture 2: The physics of galaxy formation
- Lecture 3: Simulating the formation and evolution of galaxies
- Lecture 4: Connecting galaxies to LSS

### Learn more about galaxy formation

- Baugh, C. M. Reports on Progress in Physics, 2006, 69, 3101
- Benson A. J., Reviews of Modern Physics, 2010
- White & Frenk 1991, ApJ, 379, 52
- White Les Houches Lectures (arXiv.9410043)
- Cole et al 2000, MNRAS, 319, 168
- Textbook by Mo, Van Den Bosch & White 2010
- See also proceedings by Okamoto 2010, de Lucia 2009

## The high redshift universe 1990

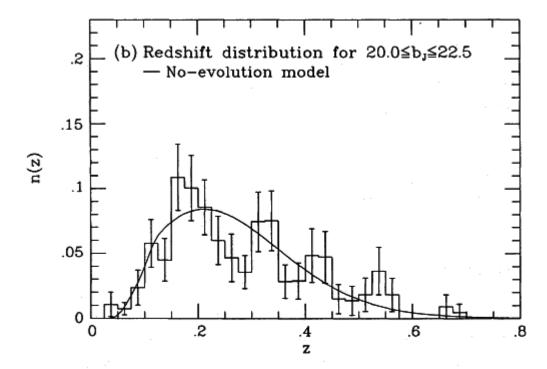
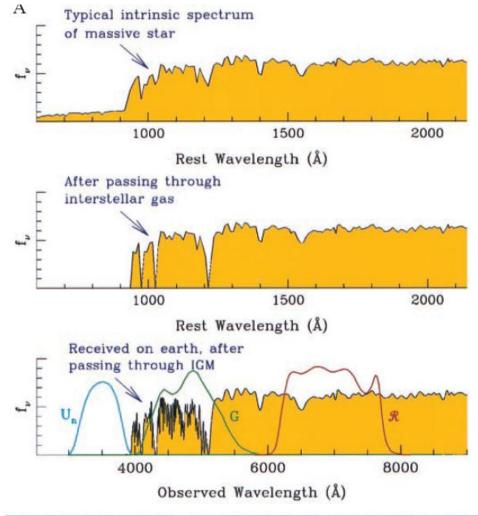



Figure 7. (a) The redshift distribution for the whole survey. The line is the no-evolution model prediction; (b) the combined redshift distribution for this survey and that of BES, normalized so that  $\int n(z) dz = 1$ . The line corresponds to the no-evolution model.



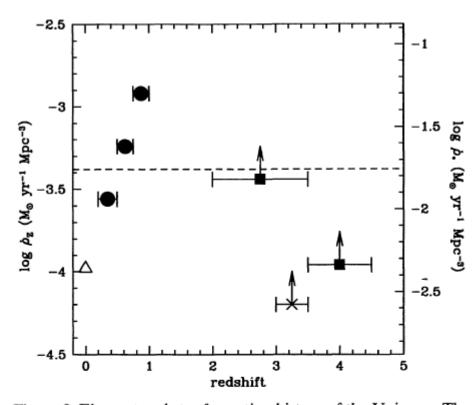


# The Lyman break technique

Colour-colour selection of High redshift galaxies.

Efficient identification of candidate high-z galaxies for spectroscopic follow-up

Steidel et al. 1996, 1999




Star formation history of the Universe

**Figure 9.** Element and star formation history of the Universe. The data points from various surveys provide a measurement or a lower limit to the Universal metal ejection density,  $\dot{\rho}_z$ , as a function of redshift. For a Salpeter IMF, to translate  $\dot{\rho}_z$  into a total star formation density,  $\dot{\rho}_*$ , a factor of 42 should be applied. Triangle: Gallego et al. (1995). Filled dots: Lilly et al. (1996). Diagonal cross: lower limit from Steidel et al. (1996a). Filled squares: lower limits from the *HDF* images. The dashed line depicts the fiducial rate,  $\dot{\Sigma}_z$ , given by the mass density of metals observed today divided by the present age of the Universe (see text for details). A flat cosmology with  $q_0 = 0.5$  and  $H_0 = 50$  km s<sup>-1</sup> Mpc<sup>-1</sup> has been assumed.


Madau et al. 1996; Lilly et al. 1995

### The multi-wavelength view

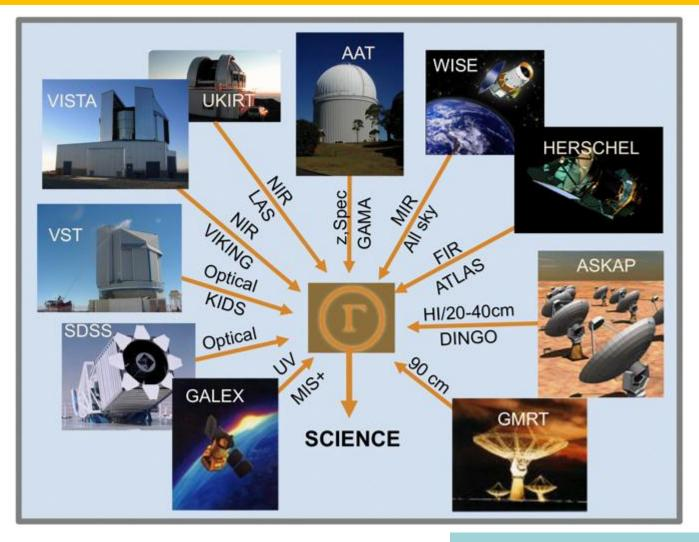


Hubble Deep Field: optical Williams et al 1996; sub-mm Hughes et al. 1998

### **The Herschel Space Observatory view**

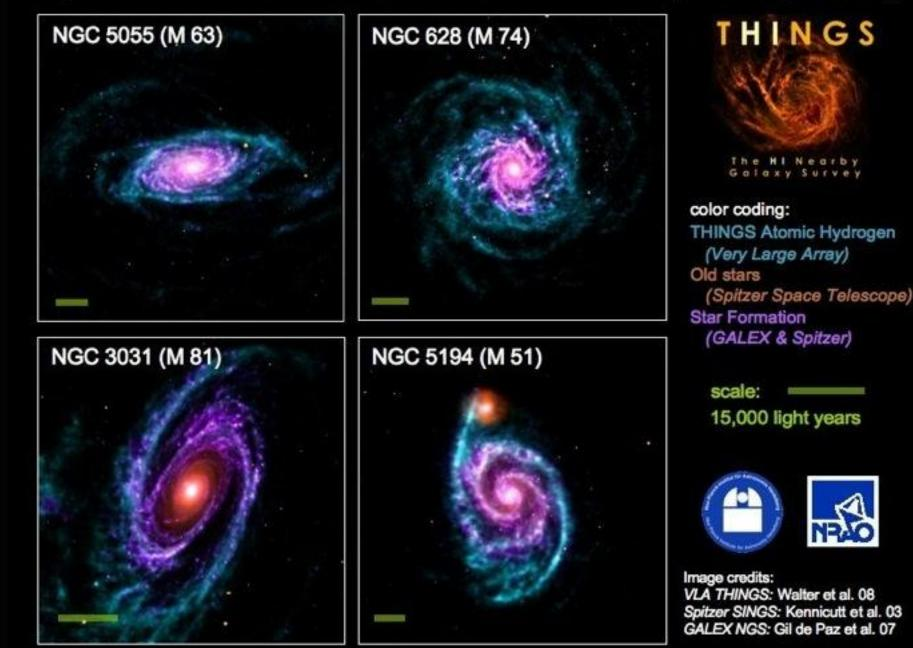


### **Multi-wavelength astronomy**



#### GAMA Survey Driver et al 2009

#### Spiral Galaxies in THINGS — The HI Nearby Galaxy Survey



### **Pseudo-models**

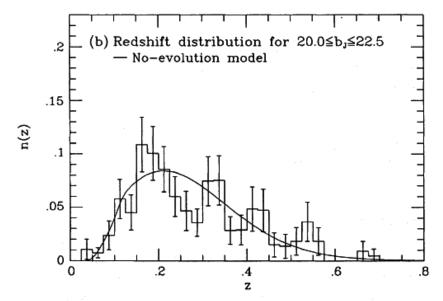


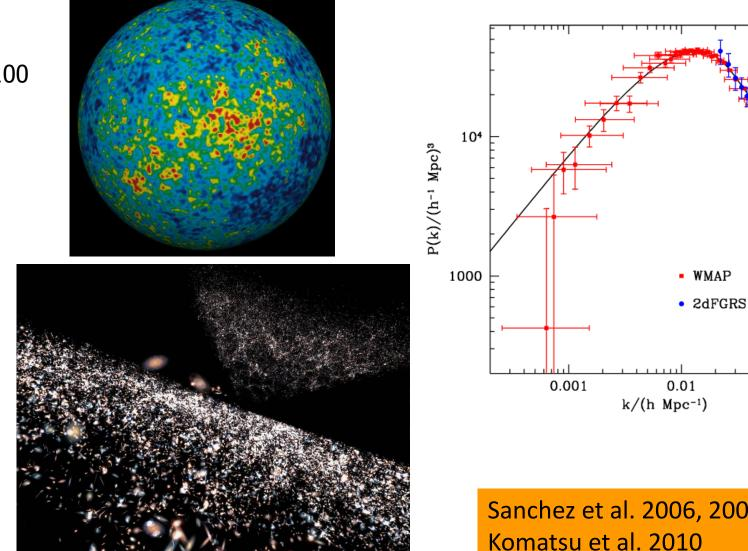
Figure 7. (a) The redshift distribution for the whole survey. The line is the no-evolution model prediction; (b) the combined redshift distribution for this survey and that of BES, normalized so that (n(z) dz = 1. The line corresponds to the no-evolution model.

Backwards models:

- Passive evolution
- No evolution
- Luminosity evolution

Brief description of data Unphysical Ignore structure formation No predictions

### The cosmological setting: **Hierarchical structure formation**



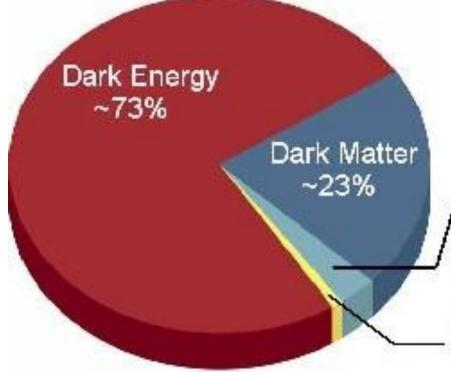
z ~ 1100



Sanchez et al. 2006, 2009 Komatsu et al. 2010

0.1

# What is the universe made of?



### Other nonluminous components

intergalactic gas 3.6% neutrinos 0.1% supermassive BHs 0.04%

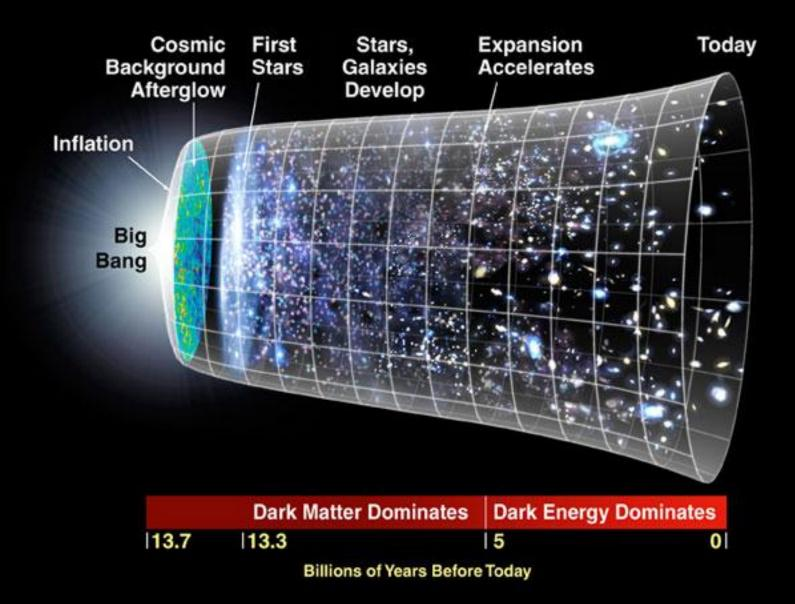
### Luminous matter

stars and luminous gas 0.4% radiation 0.005%



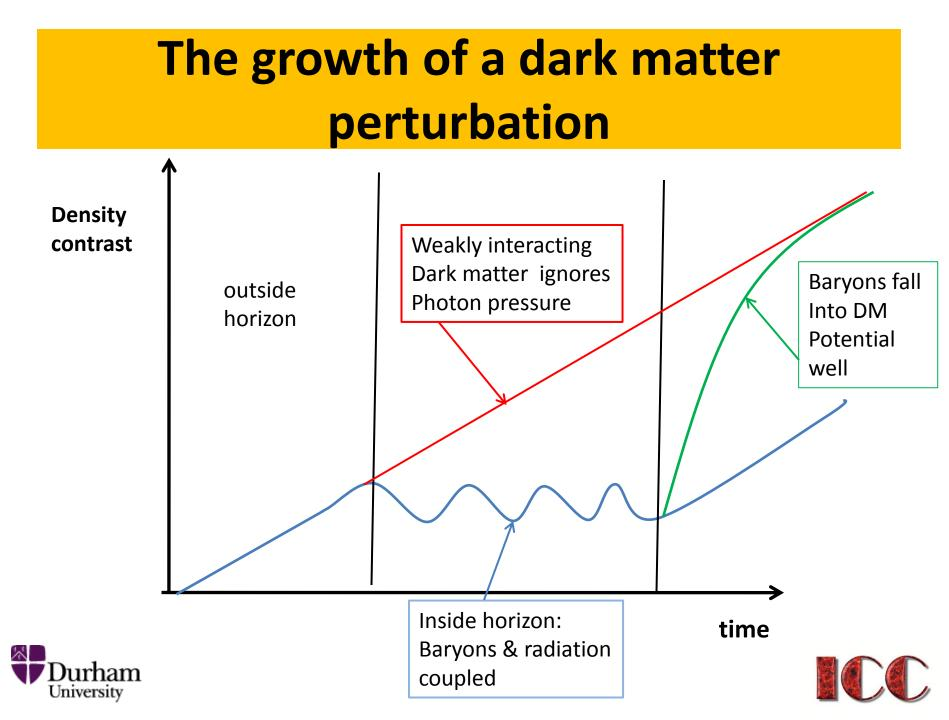


#### THE EXPANDING UNIVERSE: A CAPSULE HISTORY

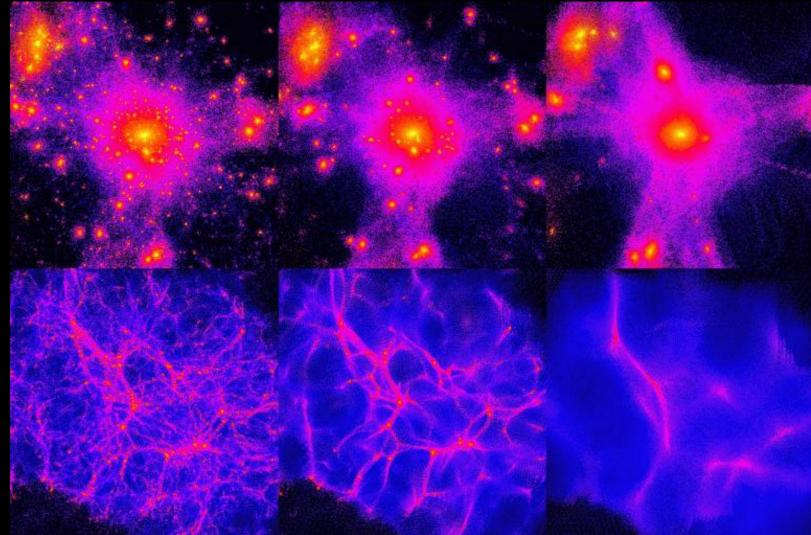








# Why cold dark matter?



galaxy


# Cosmic web



WARM




## What do we know about galaxies?



FAULKES TELESCOPE

#### **Interacting Galaxies**

#### Hubble Space Telescope • ACS/WFC • WFPC2



NASA, ESA, the Hubble Heritage (AURA/STScI)-ESA/Hubble Collaboration, and A. Evans (University of Virginia, Charlottesville/NRAO/Stony Brook University)

STScI-PRC08-16a

# **Galaxy formation is inefficient**

**Cosmic baryon density** 

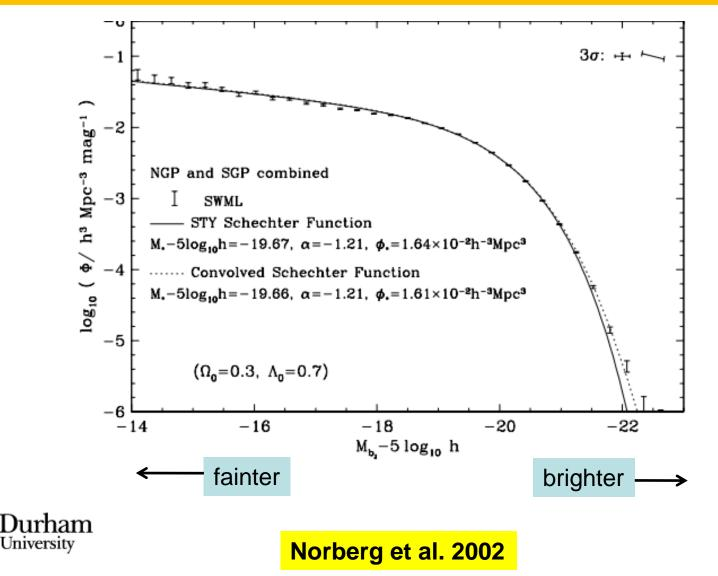
$$\Omega_{\rm b} = 0.0462 \pm 0.0015$$

**Cosmic density of stars** 

$$\Omega_{\star} = (2.3 \pm 0.34) \times 10^{-3}$$

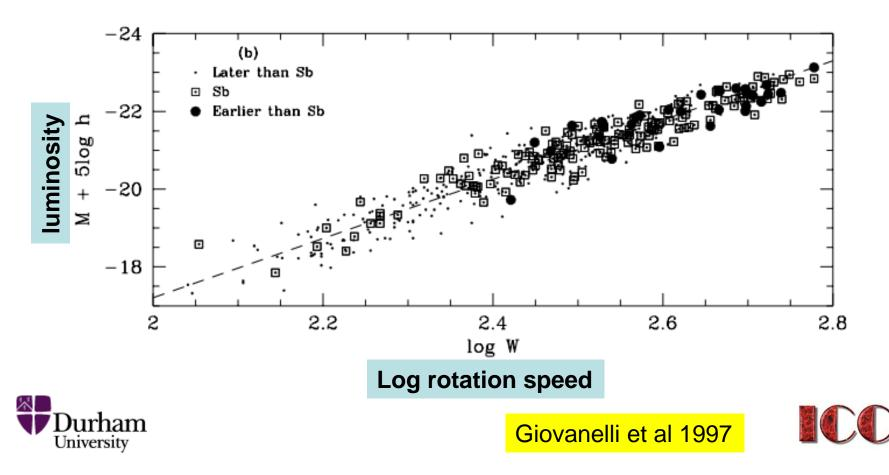
#### Only ~5 % of available baryons are in stars today

### Basic galaxy properties: the galaxy luminosity function

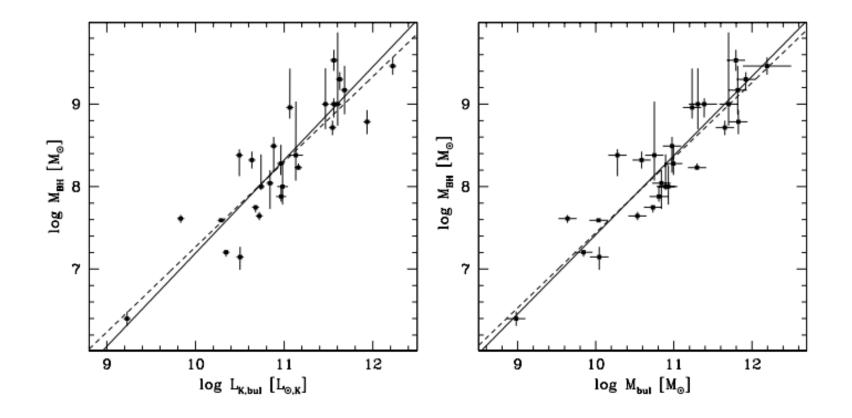


# Basic galaxy properties: the "Tully-Fisher" relation

Example of tight correlation between stellar content of galaxy and structural properties



### Basic galaxy properties: galactic bulge- black hole mass



BH mass ~ 0.001 x stellar mass of bulge

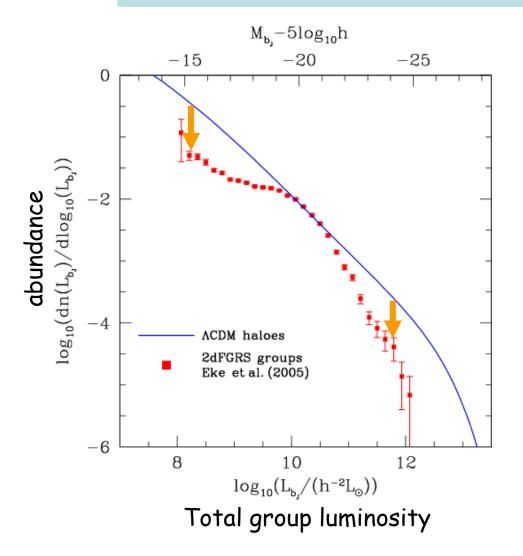


Black hole mass - bulge properties: Marconi & Hunt

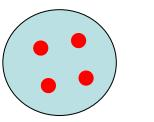


### Why do we need "complicated" models?

Baugh 2006 Reports on Progress in Physics, astro-ph/0610031



Galaxy group luminosity function Measured from 2dFGRS by Eke et al. 2004, 2005



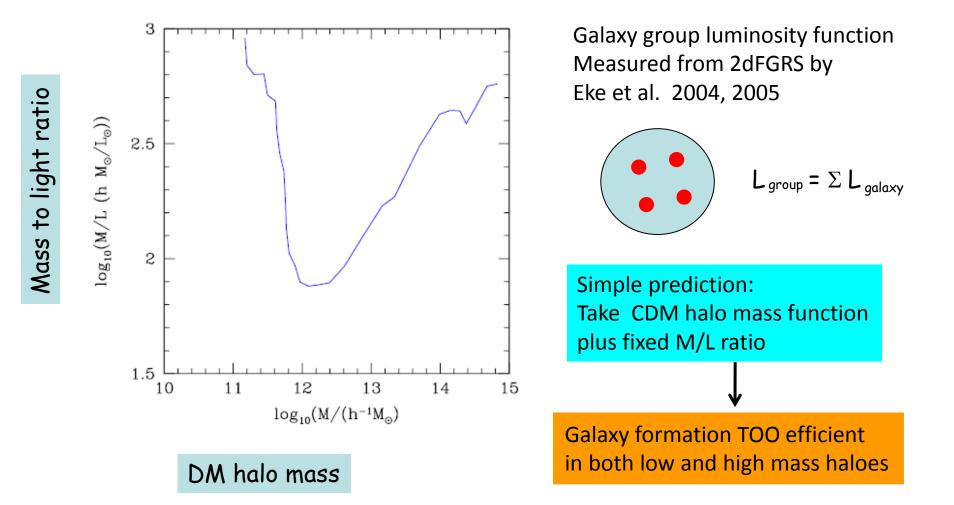
. group = 
$$\Sigma L_{galaxy}$$

Simple prediction: Take CDM halo mass function plus fixed M/L ratio

Galaxy formation TOO efficient in both low and high mass haloes

### Why do we need "complicated" models?

Baugh 2006 Reports on Progress in Physics, astro-ph/0610031



# Key ideas in galaxy formation

- Structure formation driven by gravitational instability (Landau?)
- Haloes spin due to tidal torques (Hoyle 1949)
- Galaxies form inside DM haloes: Two stage collapse: dissipationless (DM haloes) and dissipative (galaxies) (White & Rees 1978)
- Typical galaxy mass set by cooling arguments (Hoyle 1953, Silk 1977, Binney 1977 Rees & Ostriker 1977)
- Disk galaxy formation can be understood by cooling gas conserving AM in DM halo (Fall & Efstathiou 1980)
- The need to regulate galaxy formation in low mass haloes (White & Rees 1978)
- Heating by Sne (Larson 1972, Dekel & Silk 1986)

## A simple model of galaxy formation

- Hierarchical growth of DM haloes
- Galaxies form inside DM haloes
- Look at infall, outflow, star formation

### **Growth of DM haloes**

$$\dot{M}_{\rm h} \simeq 510 \, M_{\rm h,12}^{\ s} (1+z)_{3.2}^t \, M_{\odot} \, {\rm yr}^{-1} \,,$$
 (5)

where  $M_{\rm h,12} \equiv M_{\rm h}/10^{12} M_{\odot}$ ,  $(1+z)_{3.2} \equiv (1+z)/3.2$ ,  $t \simeq 2.2$ , and  $s \simeq 1.1$ , with the estimates for s ranging from 1.08 to 1.14 (Neistein & Dekel 2008; Genel et al. 2008; McBride et al. 2009)

# A simple model for baryons

$$\dot{M}_{\text{gas}} = \dot{M}_{\text{gas,in}} - (1 - R)\dot{M}_{\star} - \dot{M}_{\text{gas,out}}$$
$$\dot{M}_{\text{gas,in}} = \epsilon_{\text{in}} f_{\text{b}} \dot{M}_{\text{h}}$$
$$\simeq 90 \,\epsilon_{\text{in}} f_{\text{b},0.18} M_{\text{h},12}^{1.1} (1 + z)_{3.2}^{2.2} M_{\odot} \text{ yr}^{-1}$$
$$\dot{M}_{\text{gas,out}} = a \times \text{SFR},$$

# A simple model for baryons

$$\dot{M}_{\rm gas} = \dot{M}_{\rm gas,in} - (1-R)\dot{M}_{\star} - \dot{M}_{\rm gas,out}$$

After connecting outflow to SFR:

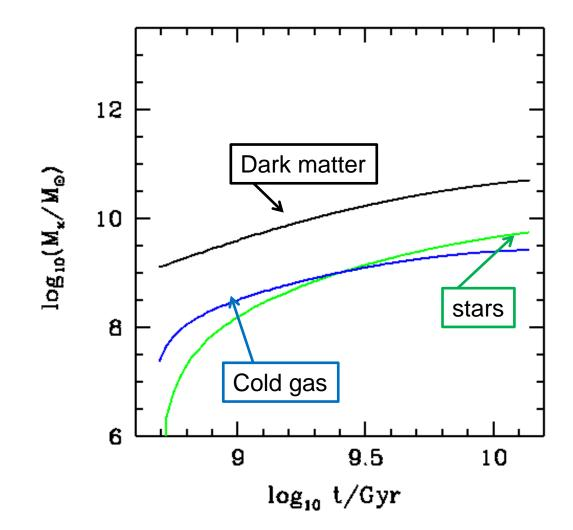
$$\dot{M}_{\rm gas,out} = a \times SFR_{\rm gas}$$

Where the SFR is defined as

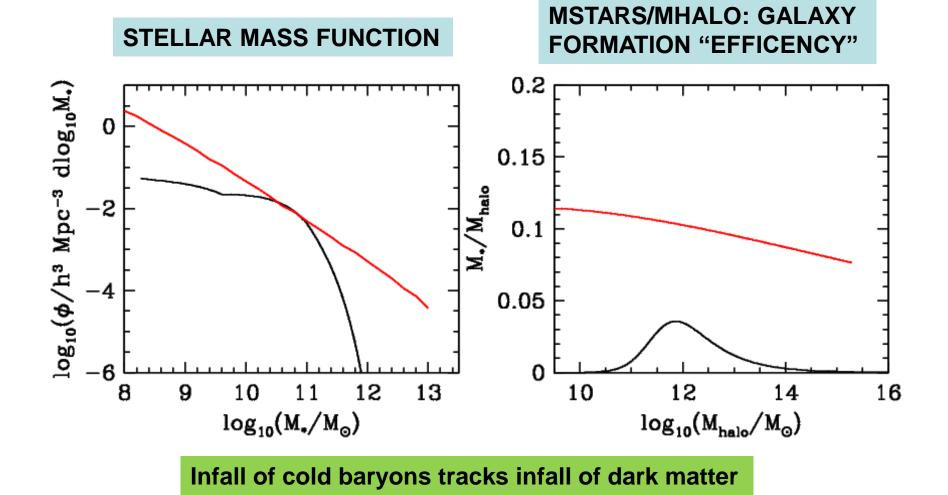
$$SFR = \epsilon_{sfr} M_{gas} / (t_{dyn})$$

$$\dot{M}_{\rm gas} = \dot{M}_{\rm gas,in} - \alpha \dot{M}_{\star}$$

# **Evolution within a halo**



# No suppression of "cooling"

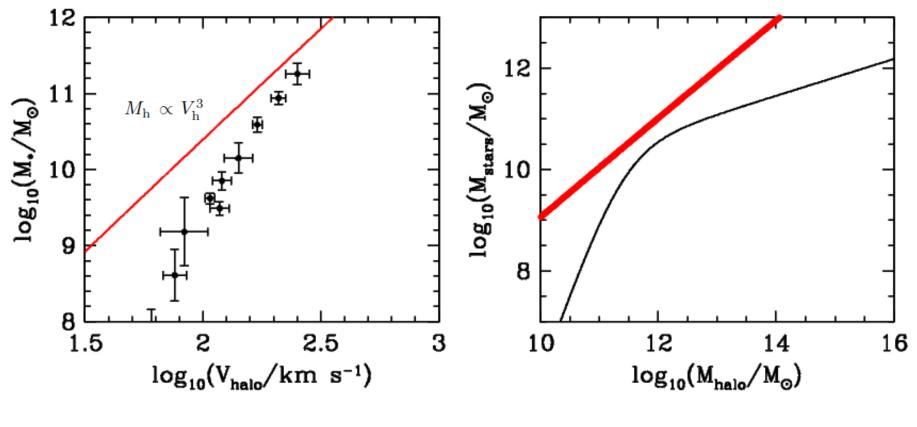


Black: observational constraints z=0 Guo et al. 2012 RED: model

# No suppression of cooling

Stellar mass vs halo circular velocity

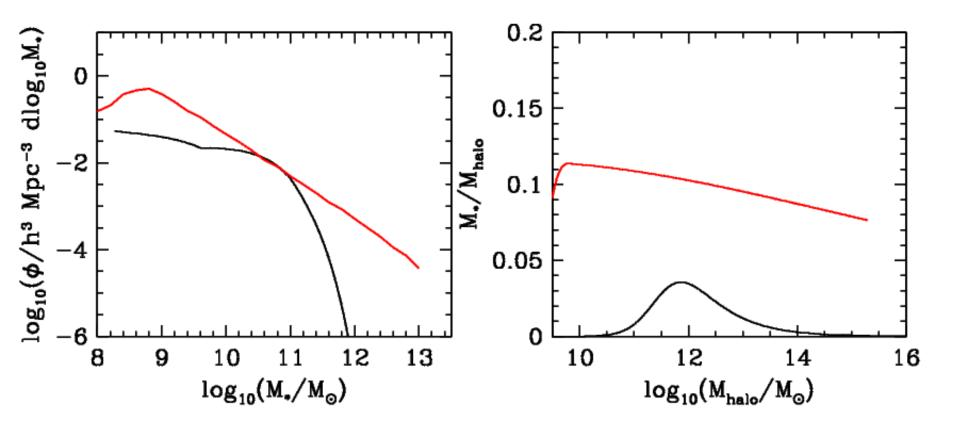
Stellar mass vs host halo mass



Obs data: McGaugh et al.

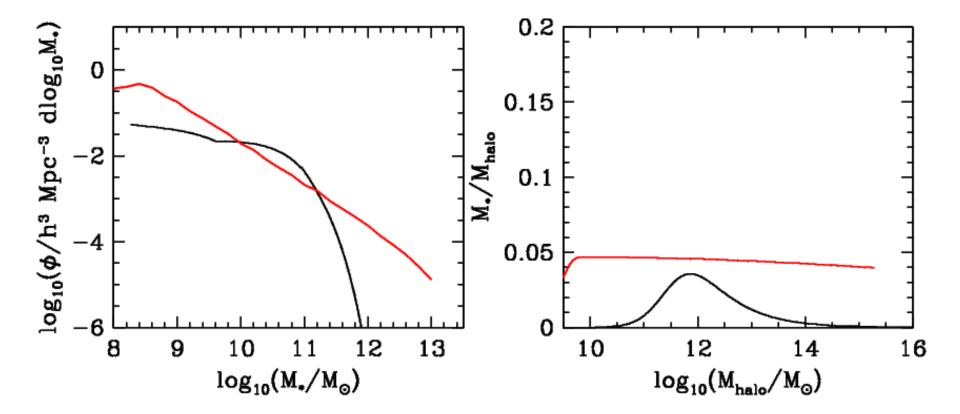
Obs data: Guo et al.

# **IGM heating?**



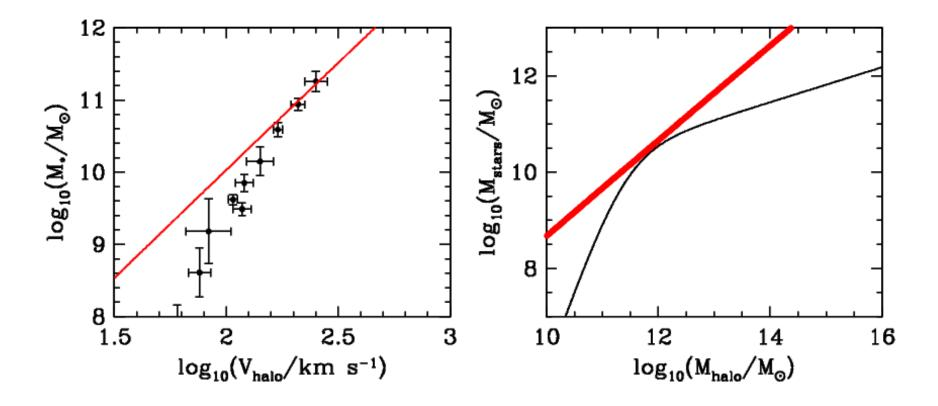
Photoionising background heats IGM, effectively stopping cooling into DM haloes with circular velocity below 30 km/s

#### SNe feedback: mass loading=1



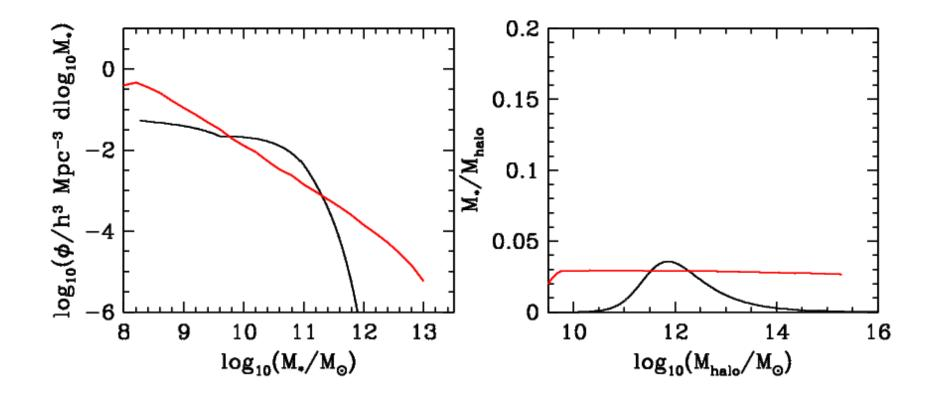
Invoke an outflow of gas with mass loading equal to SFR

#### Sne feedback: mass loading =1

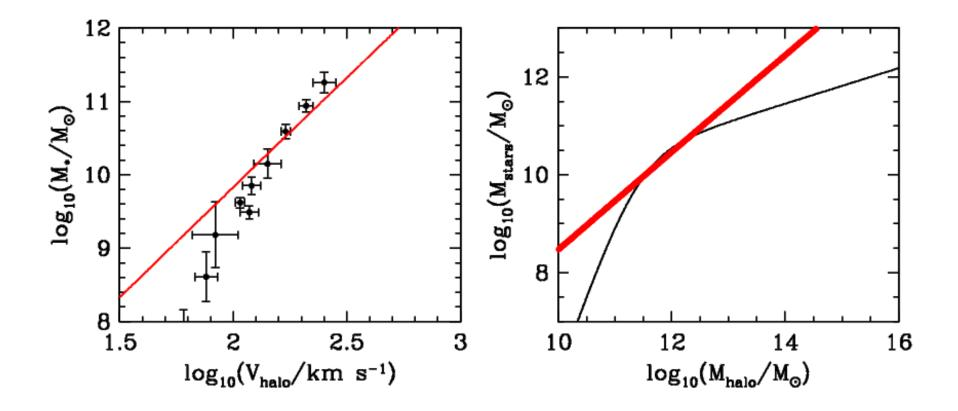


Change in normalization but no change in slope

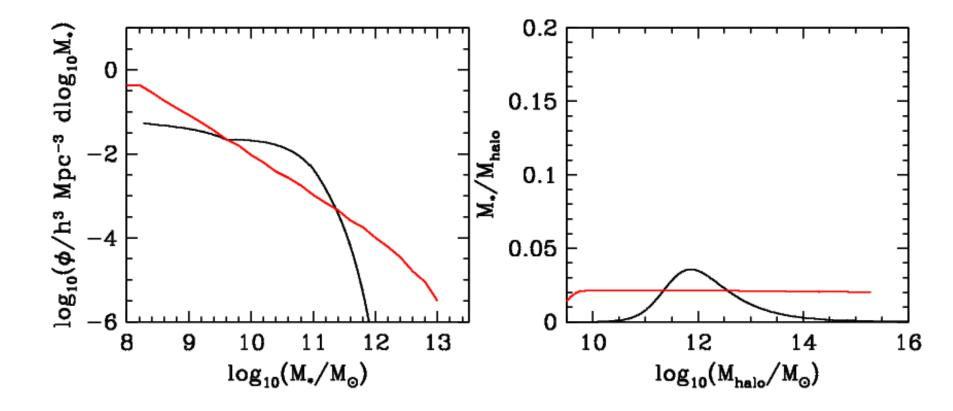
## SNe outlfow : mass loading= 2



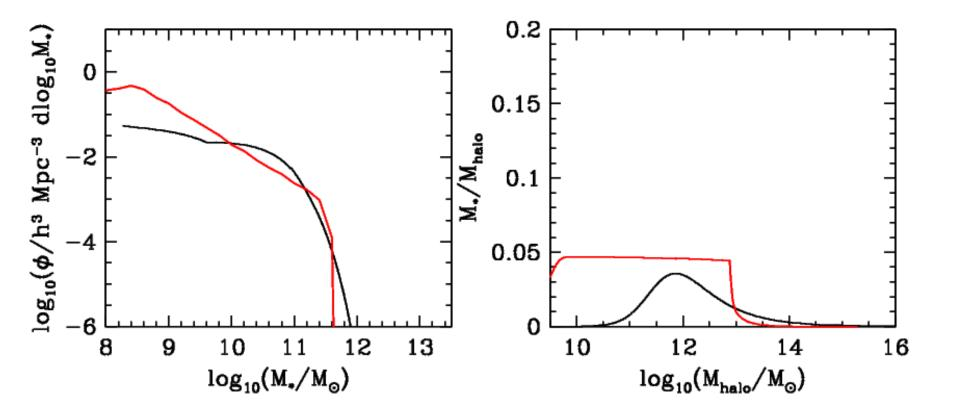
#### **SNe outflow: mass loading=2**



#### **SNe outlfow: mass loading=3**

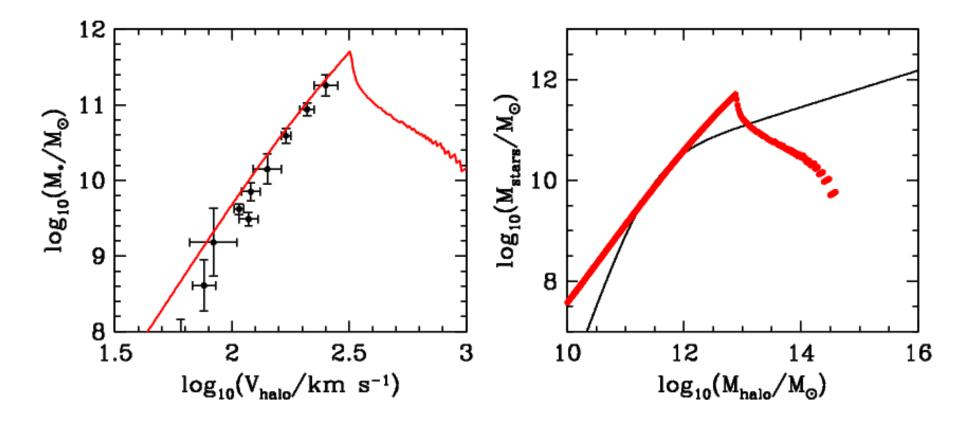


# Cooling cut vc>350km/s

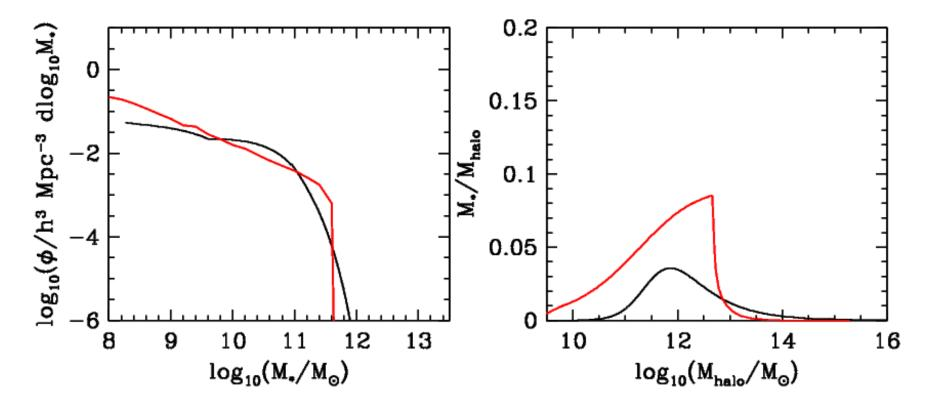


Introduce cut (by hand) on cooling of gas in DM haloes above given Vc

#### Cooling cut vc>350 km/s

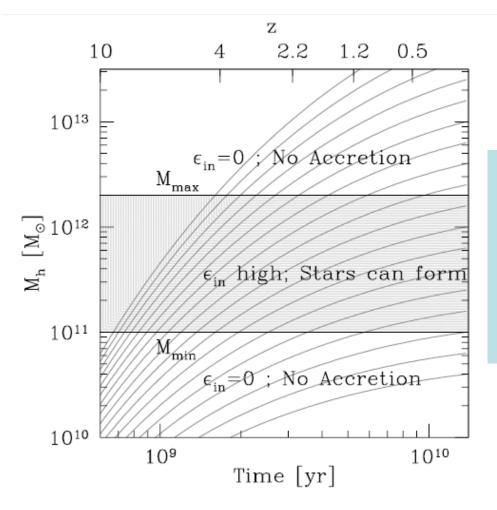


# SNe vc scaling, cooling cutvc>300 km/s



Introduce scaling of mass loading in Sne wind scaling with Vc squared Energy conserving case

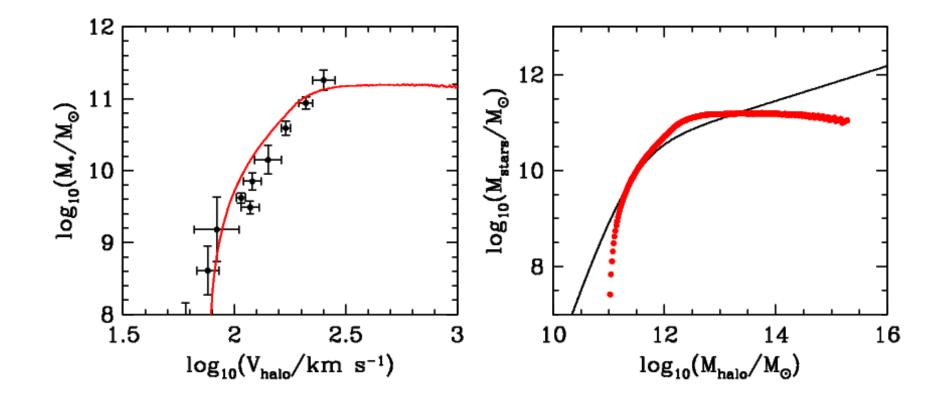
### The original reservoir model



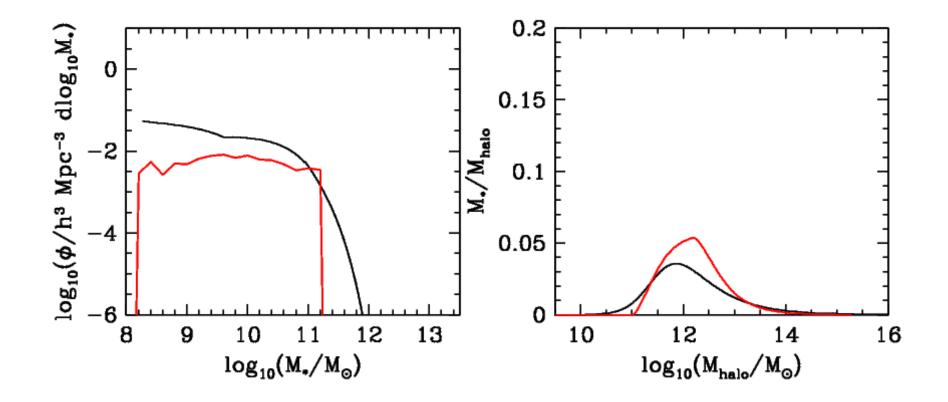
Extreme, by-hand fine tuning of cold gas accretion efficiency as a function of mass

Aim is to match z=2 stellar mass vs halo mass relation and behaviour of specific star formation rates

### **Output of the reservoir model**



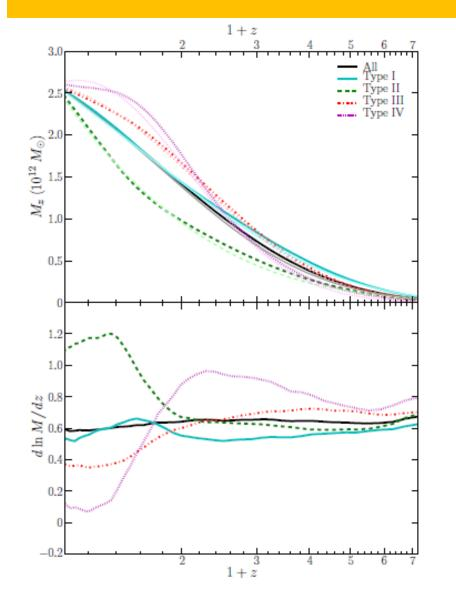
## **Output of the reservoir model**



### A simple model of galaxy formation

- Bathtub or reservoir model: Bouche et al 2010, Dave & Oppenheimer 2012
- Ignores scatter in DM halo growth
- All baryon effects put in by hand
- Ignores galaxy mergers/satelllite galaxies
- Infalling gas assumed pristine i.e. no prior cooling/star formation

## Is this a realistic model?



- DM halo mass accretion histories more complicated than single parameter fit in Millennium Simulation
- Range of behaviours
- McBride, Fakhouri & Ma 2009

### A simple model of galaxy formation

- Bathtub or reservoir model: Bouche et al 2010, Dave & Oppenheimer 2012
- Ignores scatter in DM halo growth
- All baryon effects put in by hand
- Ignores galaxy mergers/satelllite galaxies
- Infalling gas assumed pristine i.e. no prior cooling/star formation

# What have we learnt so far?

- If cold gas accreted in proportion to DM, too many stars form
- Too many low mass systems, too many high mass systems (if we ignore cooling time)
- Wrong slope for stellar mass versus halo mass circular velocity relation
- Need to modulate supply of gas
- Lecture 2: the physics of galaxy formation