
Galaxy formation: lecture 4

Carlton Baugh Institute for Computational Cosmology Durham University ICTP Summer School on Cosmology Trieste 2012

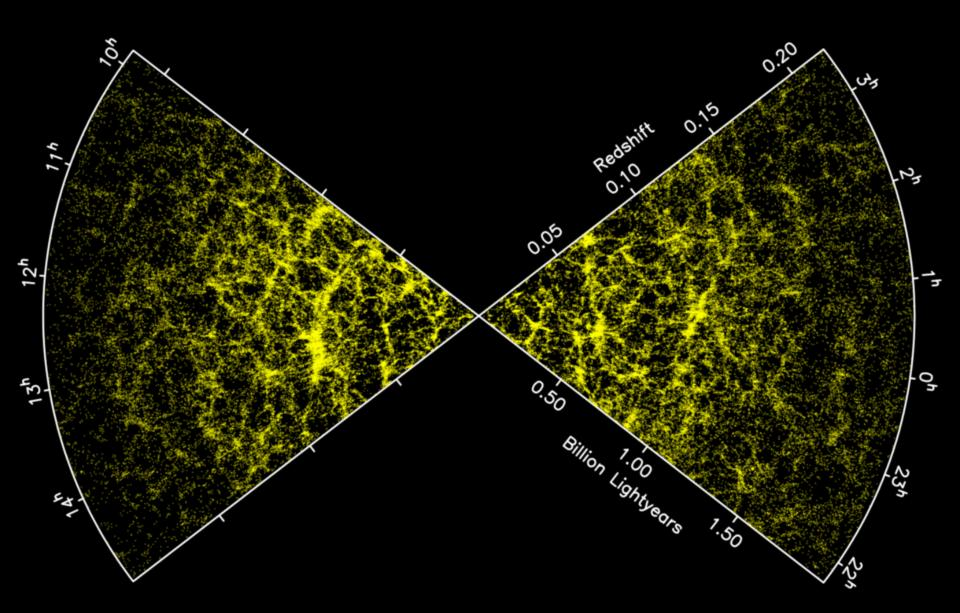
Lecture 4

Bias: How do galaxies trace the dark matter?

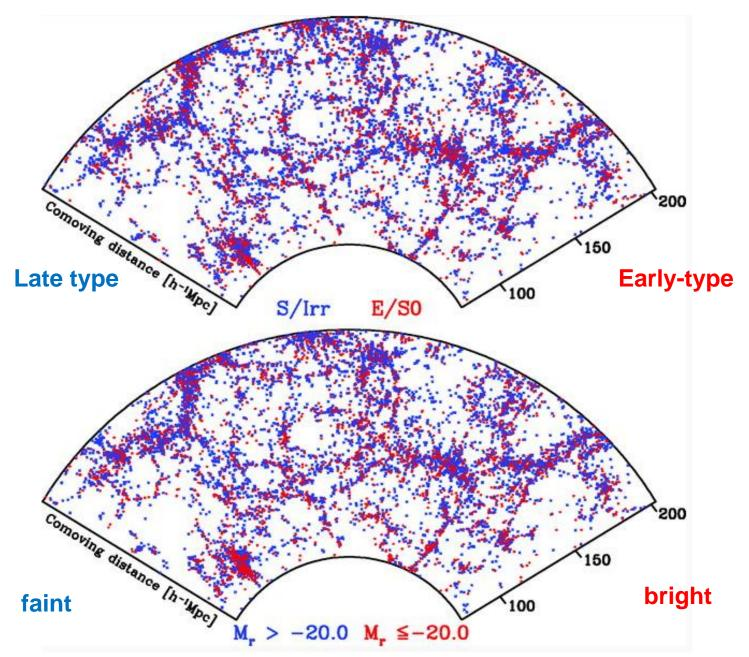
Outstanding problems in galaxy formation



Two-degree Field Galaxy Redshift Survey

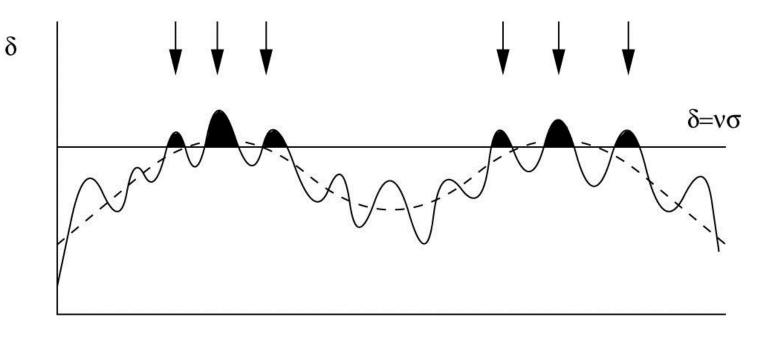


Sloan Digital Sky Survey



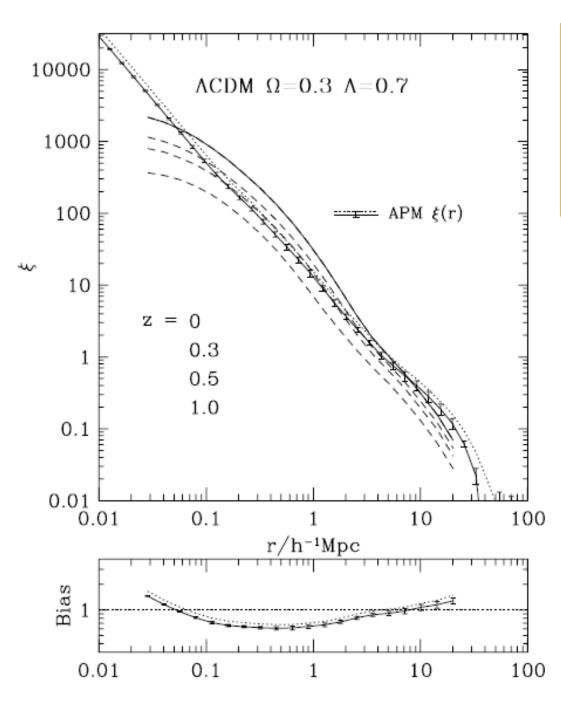
Biased galaxy formation

Galaxies may trace DM distribution in a complicated way



Х

Kaiser 1984 – originally derived to explain clustering of clusters Clusters associated with high peaks in density field

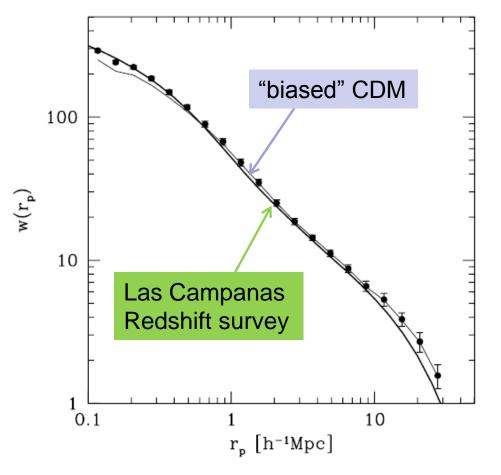


Galaxy clustering vs dark matter clustering

- Galaxy correlation function ~ power law over 3-4 decades in r
- DM correlation function not a power law
- Scale dependent bias

Jenkins et al. 1998

Associate galaxies with DM haloes instead of DM or peaks

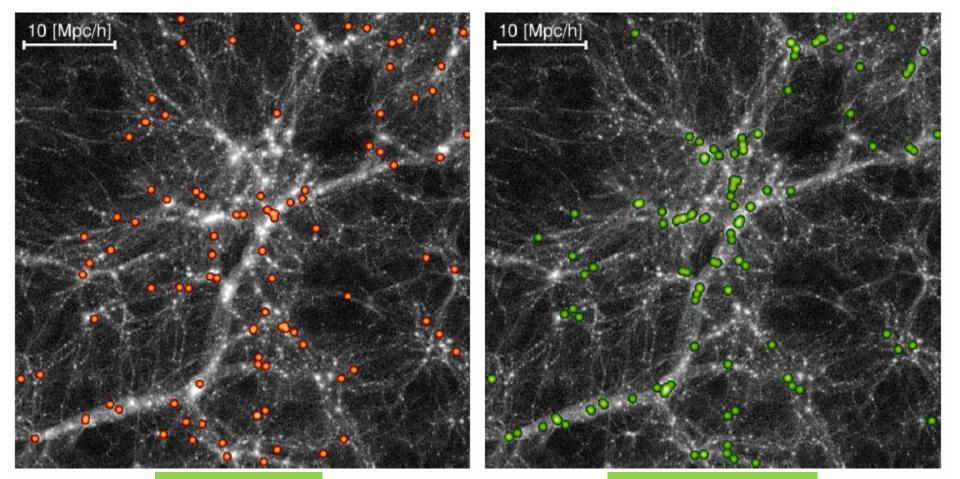


- First "Halo Occupation Distribution" model
- Scale dependent bias
- No low mass cut off
- No split between centrals and satellites

 $N/M \propto M^{-\alpha}$

Jing, Mo & Boerner 1998

Predict connection between different galaxy samples and dark matter



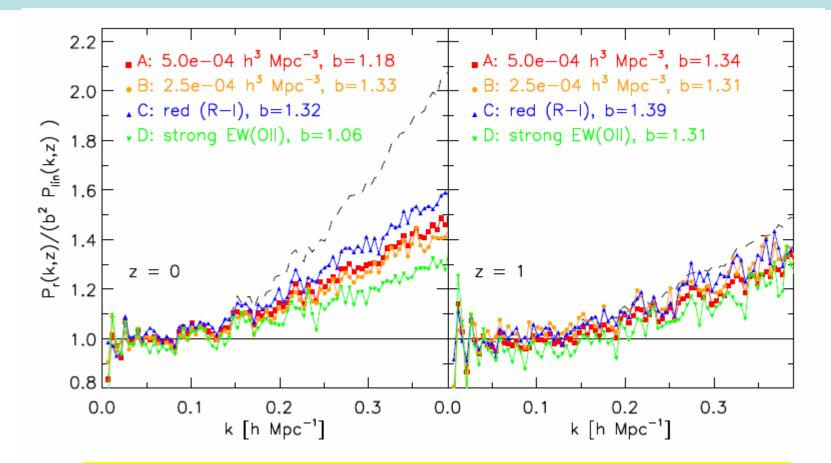
 $\text{H-}\alpha \text{ selection }$

H-band selection





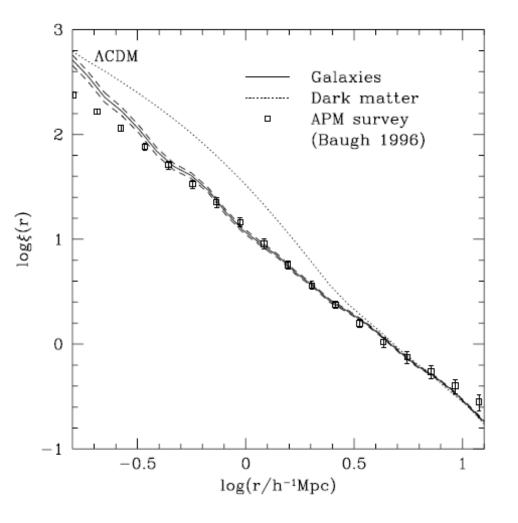
Bias for different galaxy samples



Driven by prediction for N(M) by following baryonic physics

Angulo et al. 2008

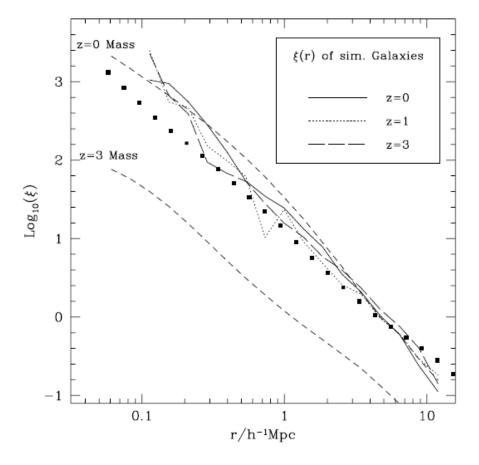
Galaxy clustering in SAMs



- Models that match LF give robust predictions for correlation function
- Can recover power-law simply by predicting number of galaxies per halo

Benson et al. 2000 Kauffmann et al. 1999a, b

Galaxy clustering from gas dynamics



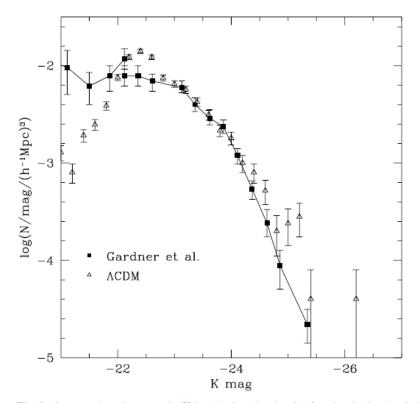
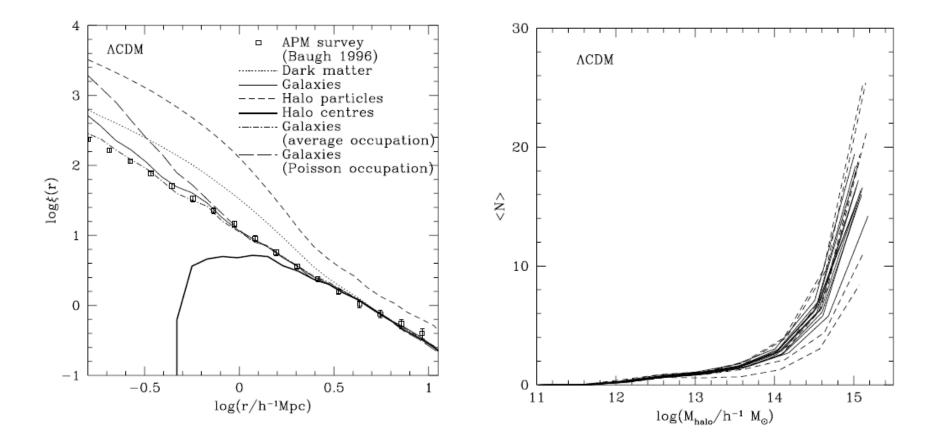


Fig. 3. A comparison between the K-band galaxy luminosity function in the simulation with observations. The simulation data are shown by open triangles and the data from Gardner *et al.* (1997) by filled squares. A luminosity normalization factor of $\Upsilon = 2.8$ has been assumed. Poisson errors are shown.

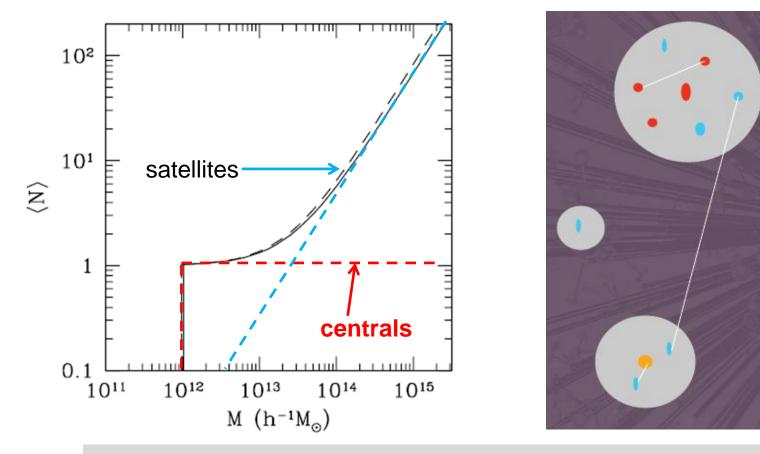
Pearce et al. 1999

Explaining the form of the correlation function



Benson et al. 2000

Halo Occupation Distribution

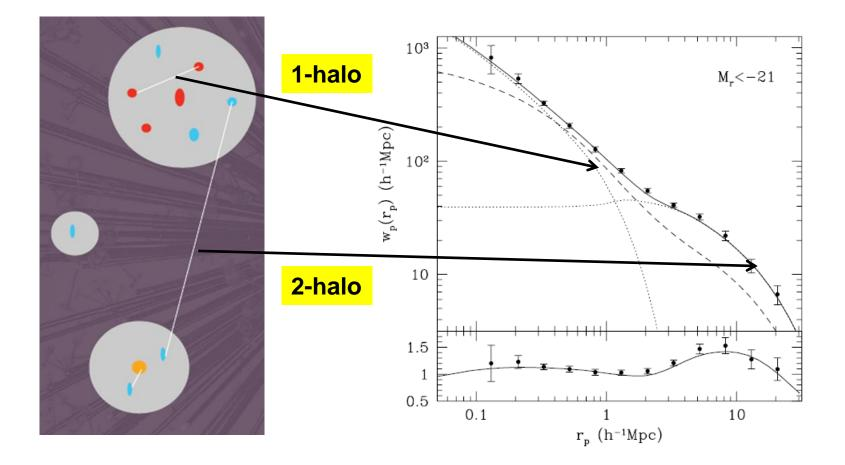


Break down galaxy clustering into contributions from pairs within same DM halo (1-halo term) and in different haloes (2-halo term)

Zehvai et al. 2004, 2005; review by Sheth & Cooray 2002

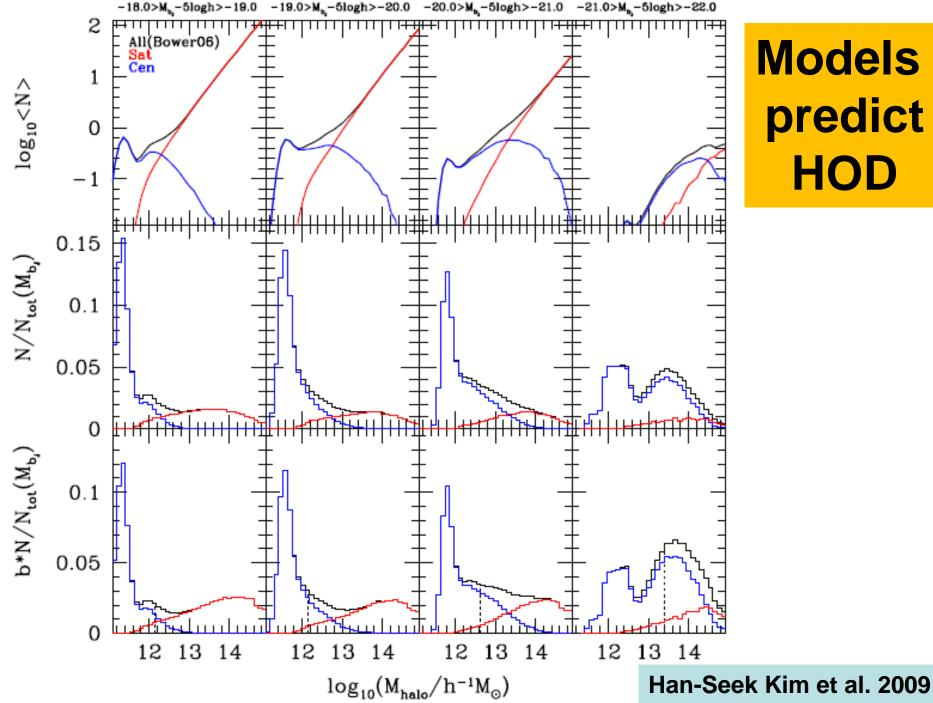
David Weinberg

Halo Occupation Distribution

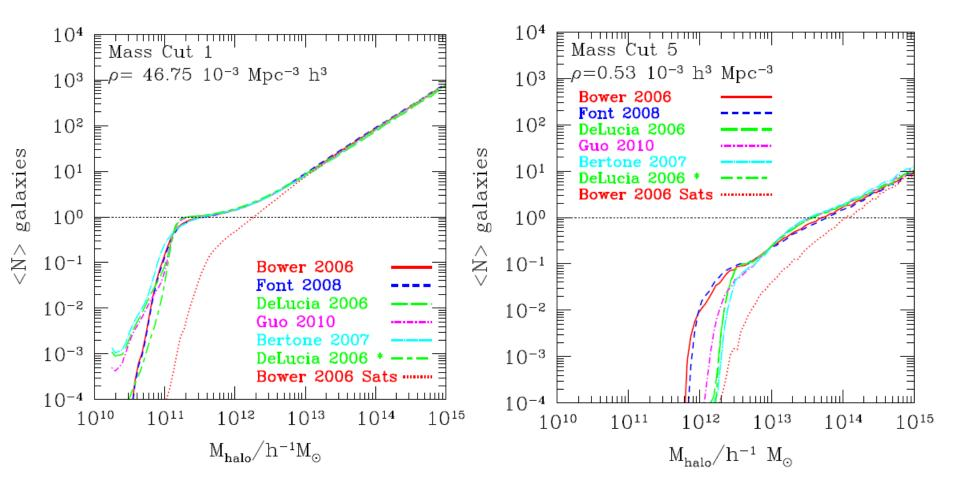


Zehvai et al. 2004, 2005; review by Sheth & Cooray 2002

Models predict HOD



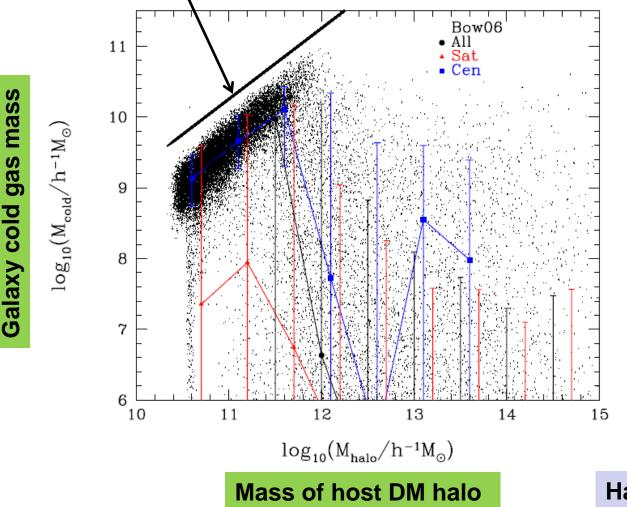
How robust are the predictions from different SAMs?



Contreras et al. 2012

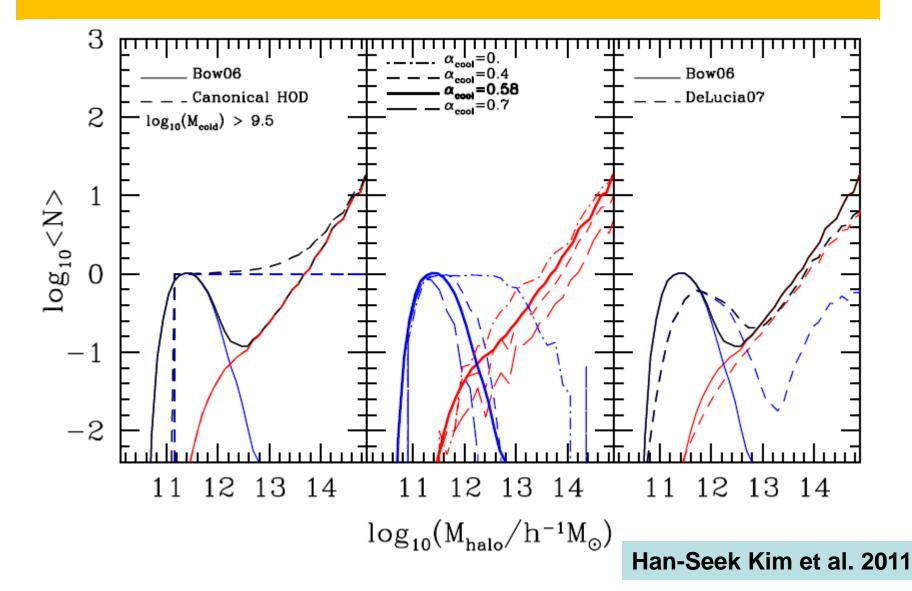
Predict clustering for different selections: e.g. cold gas mass

Universal baryon fraction in cold gas in one object within halo



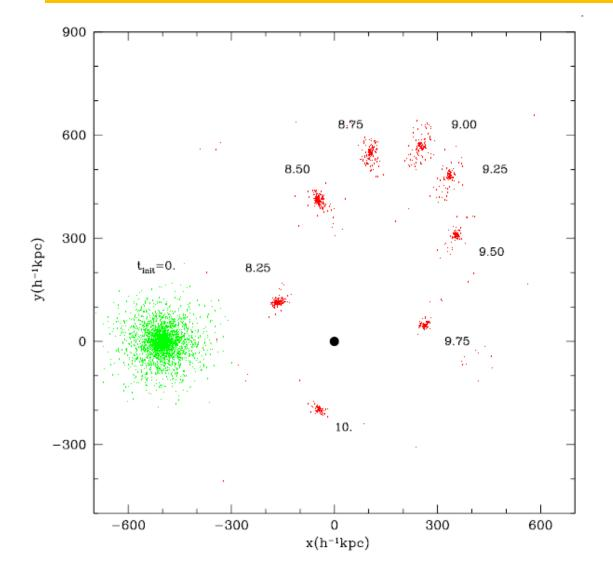
Han-Seek Kim et al. 2011

Predict HOD for cold gas samples



Associate galaxies with sub-haloes?

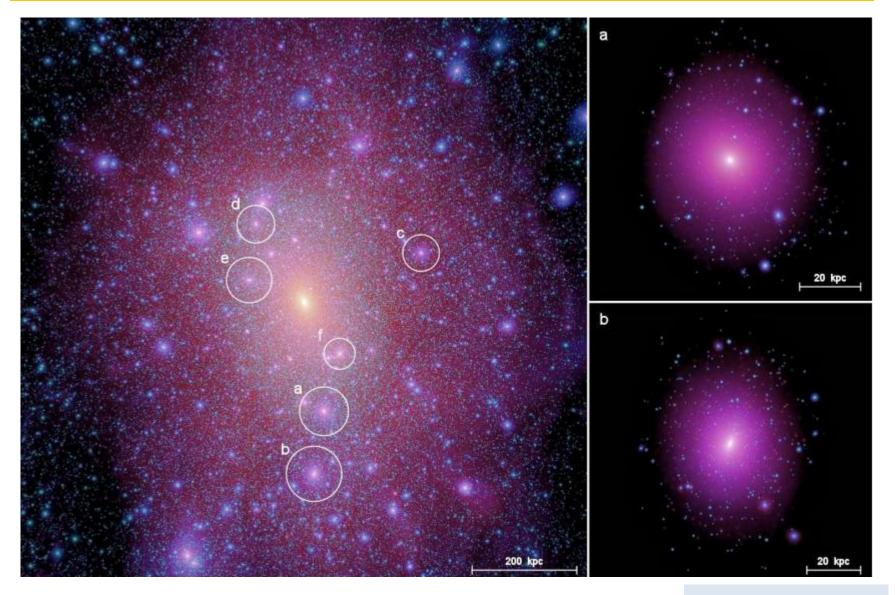
Avoiding "overmerging" of DM haloes



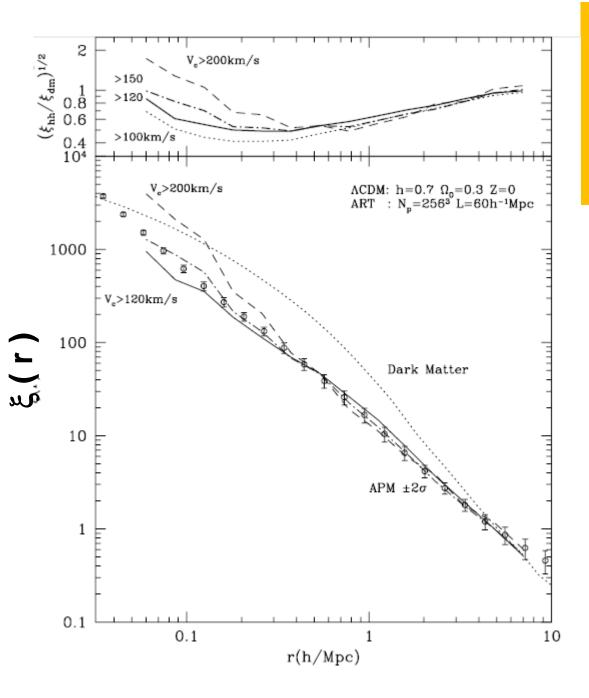
- Should we compare galaxies with haloes or subhaloes?
- Early simulations lacked mass & force resolution to follow subhalos

Klypin et al. 1999

Hierarchies of substructure



Springel et al 2008



Matching sub-haloes to "galaxies"

- Put cut on subhalo circular velocity
- Associate subhaloes with galaxies
- Early version of SHAM

Colin et al. 1999 Klypin et al. 1999 Kravtsov et al. 2004

SHAM – sub-halo abundance matching

KEY ASSUMPTIONS:

 Assume a monotonic relation between (sub)halo mass and galaxy luminosity

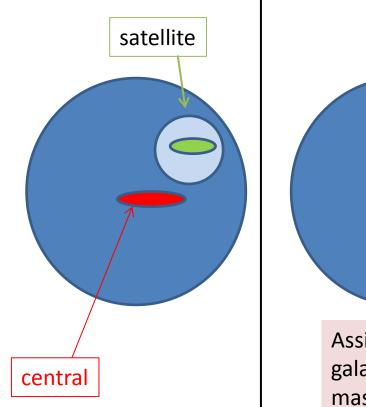
(Vale & Ostriker 2004; 2006; 2008)

 $n_S(>M_S) = n_H(>M_H)$





Which halo mass to assign?



Assign all galaxies mass of host halo: Main subhalo

Use mass of substructure at infall for satellite

SHAM – sub-halo abundance matching

KEY ASSUMPTIONS:

 Assume a monotonic relation between (sub)halo mass and galaxy luminosity

(Vale & Ostriker 2004; 2006; 2008)

 $n_S(>M_S) = n_H(>M_H).$

- For central galaxy, use host halo mass
- For satellite galaxies, use sub-halo mass at time of accretion (Kravtsov et al 2004; Nagai & Kravtsov 2005)

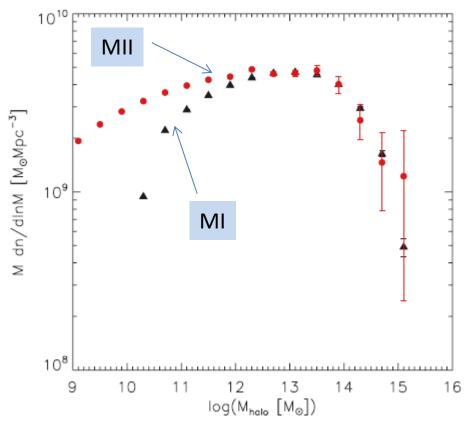
$$M_{H} = \begin{cases} M_{\text{halo}}(z=0) & \text{for distinct halos,} \\ M_{\text{halo}}(z=z_{\text{sat}}) & \text{for subhalos,} \end{cases}$$





SHAM in action

(sub)halo mass function

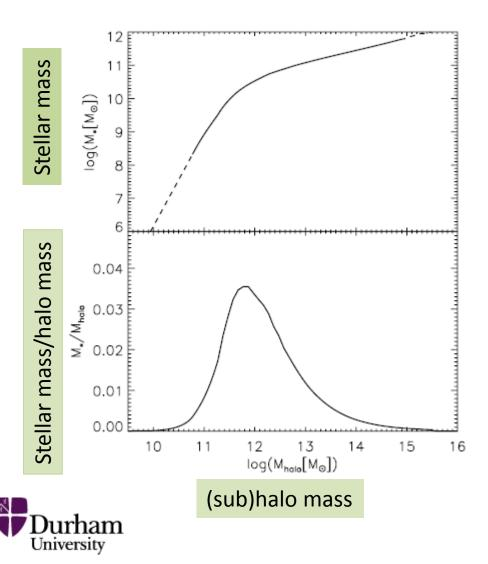


University

- Use SDSS stellar mass function
- Use Millennium simulations (sub)halo mass functions
- Need to resolve subhalos
- Guo et al. 2010



Which galaxies are in which halos?

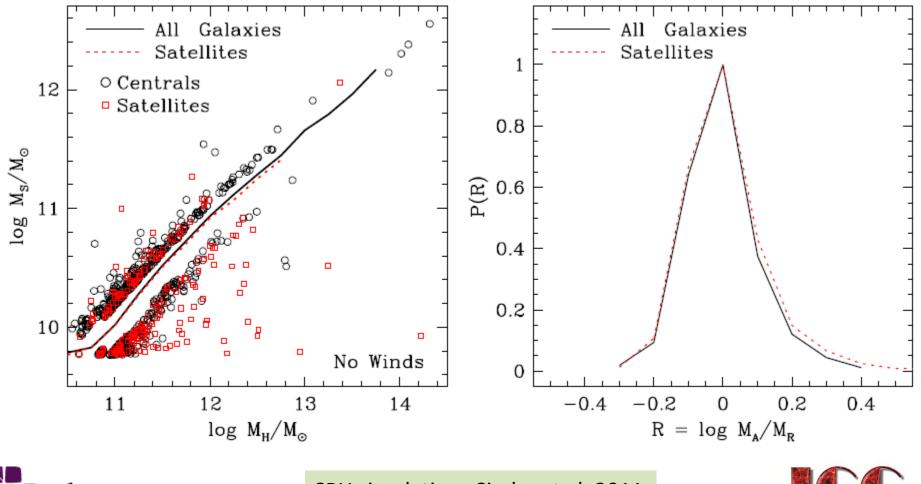


- Match SDSS obs.
 stellar mass

 function to
 Millennium
 subhalos using
 SHAM
- Peak in M*/Mhalo
- Guo et al. 2010



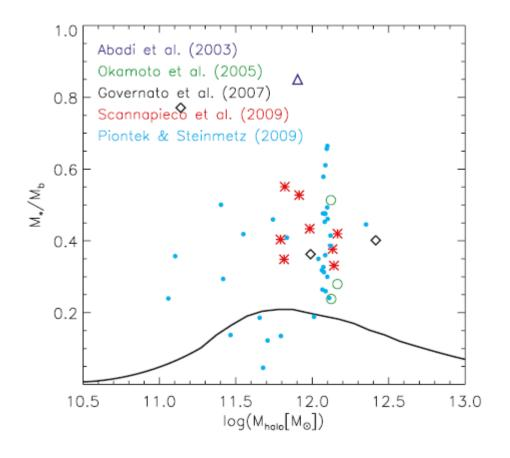
Testing SHAM with simulations



SPH simulations Simha et al. 2011



Stellar fraction in gas simulations



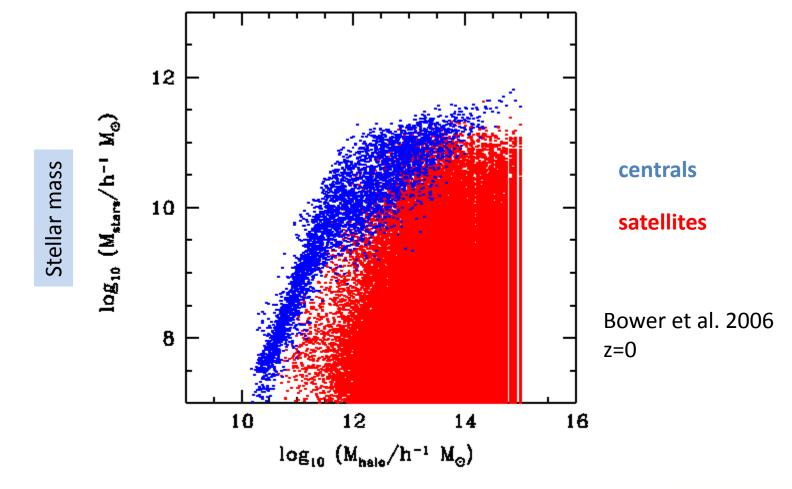
SPH runs tend to convert too many baryons to stars





Guo et al. 2010

SHAM in SAM Stellar mass vs **host** halo mass

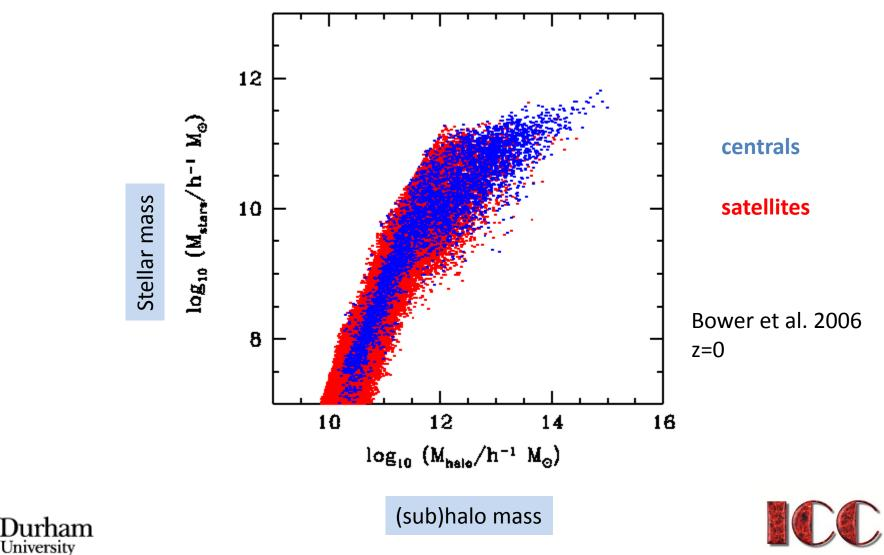




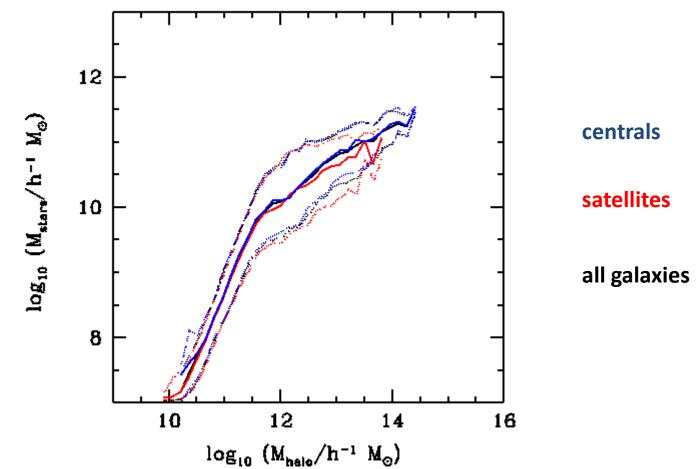
Host halo mass



SHAM in SAM: Stellar mass vs (sub)halo mass



SHAM in SAM: Stellar mass vs (sub)halo mass





Medians, 10-90 percentile limits



http://galaxy-catalogue.dur.ac.uk:8080/Millennium/

- ← → 🗘 🚥 🚯 Web
- galaxy-catalogue.dur.ac.uk:8080/Millennium/

Virgo - Millennium Database

| Documentation |
|---------------|
|---------------|

CREDITS/Acknowledgments

Registration

News

Databases millimil (context)







Streaming queries return unlimited number of rows in CSV format and are cancelled after 30 seconds. Browser queries return maximum of 1000 rows in HTML format and are cancelled after 30 seconds.

Maximum number of rows to return to the query form: 10

Demo queries: click a button and the query will show in the query window. Holding the mouse over the button will give a short explanation of the goal of the query. These queries are also available on this page.



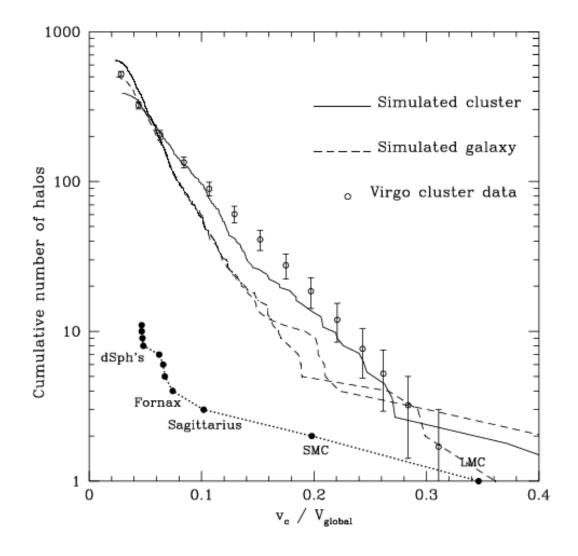
Query (stream)

Query (browser)

Help

Some outstanding problems in galaxy formation

Is substructure a problem for CDM?



Moore et al 1999

H C Particle physics solution?

cold dark matter

warm dark matter

Lovell, Frenk, Gao et al 2011

Institute for Computational Cosmology

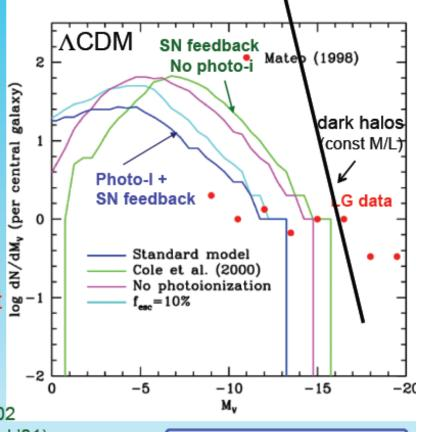
Astrophysical solution?



Luminosity Function of Local Group Satellites

- Photoionization inhibits the formation of satellites
- Abundance of satellies reduced by large factor!
- Median model gives correct abundance of sats brighter than M_v=-9, V_{cir} > 12 km/s
- Model predicts many, as yet ^w/₂undiscovered, faint satellites

Benson, Frenk, Lacey, Baugh & Cole '02 (see also Kauffman etal '93, Bullock etal '01)

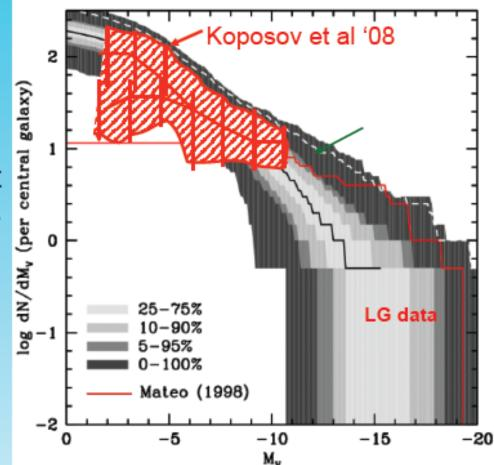


Institute for Computational Cosmology



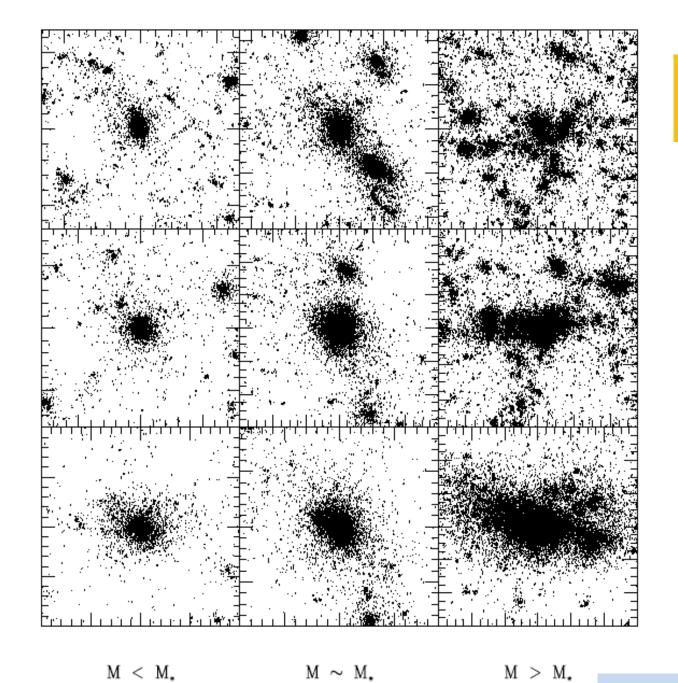
Luminosity Function of Local Group Satellites

- Median model → correct abund. of sats brighter than M_v=-9 and V_{cir} > 12 km/s
- Model predicts many, as yet undiscovered, faint satellites
- LMC/SMC should be rare (~2% of cases)



Benson, Frenk, Lacey, Baugh & Cole '02

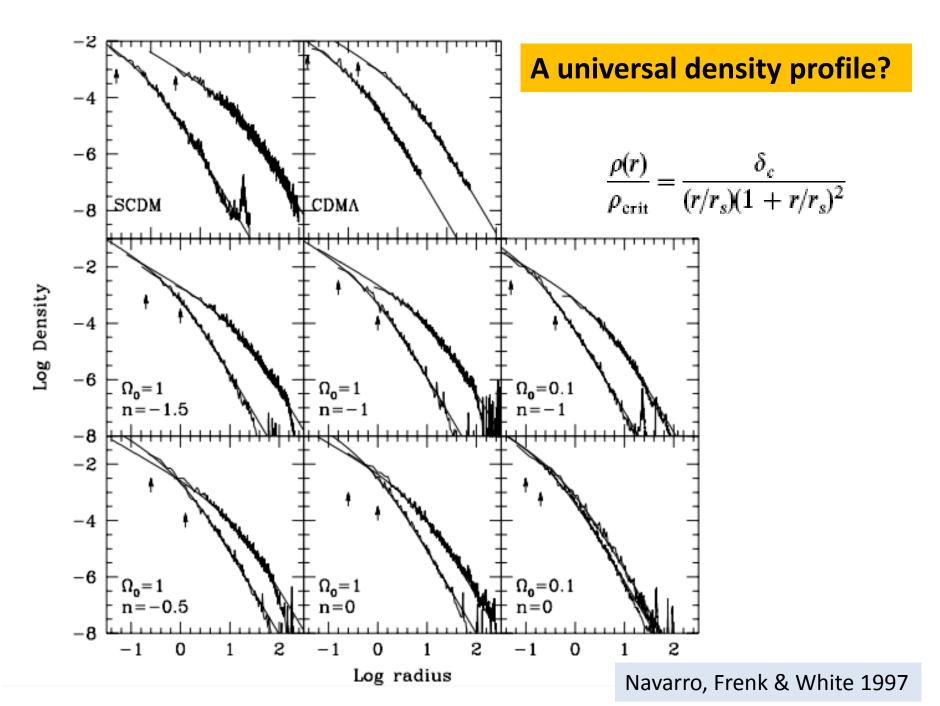
Institute for Computational Cosmology

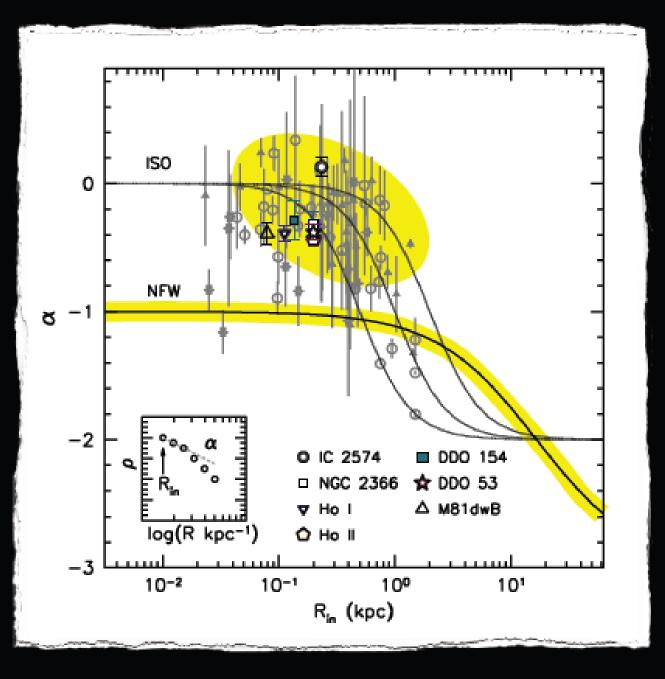


The assembly of DM Haloes

 $^{2}_{2}$

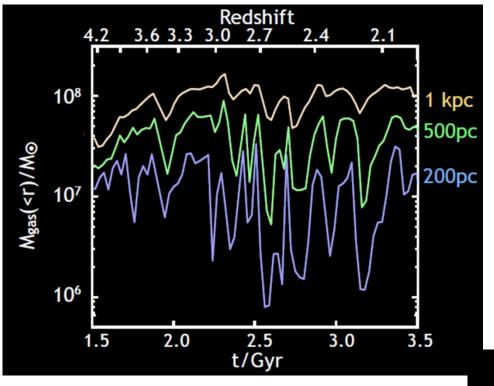
Navarro, Frenk & White 1997





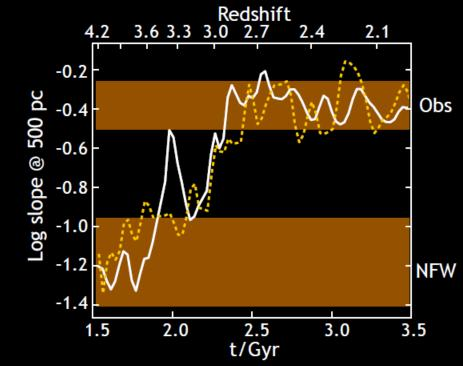
Oh et al 2011, AJ

Slide from Andrew Pontzen)



Multiple episodes of inflow and outflow Shake up inner part of DM halo, softening cuspy core

Pontzen & Governato 2012 Governato et al. 2012





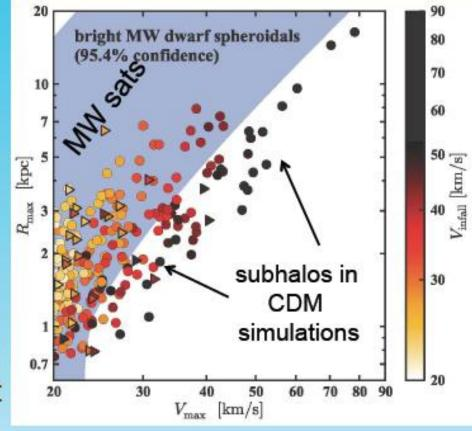
The satellites of the Milky Way

Boylan-Kolchin et al '11

$$V_c = \sqrt{\frac{GM}{r}}$$
 $V_{\text{max}} = \max V_c$

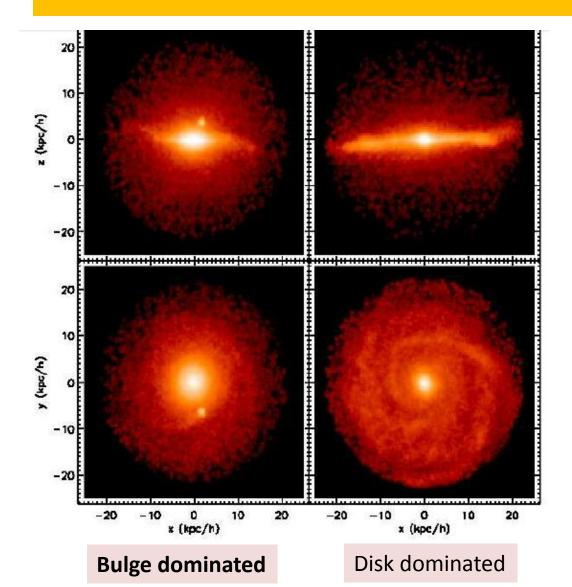
Allowed range of (V_{max}, R_{max}) inferred for each MW sat from M(r<r_{hl}) assuming NFW

Majority of most massive CDM subhalos are too dense to host any of the bright MW sats.



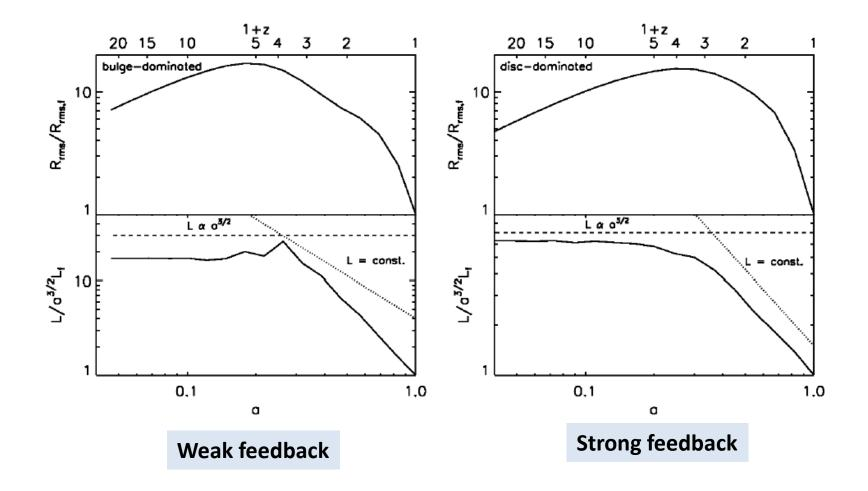
Institute for Computational Cosmology

Forming realistic disks in CDM



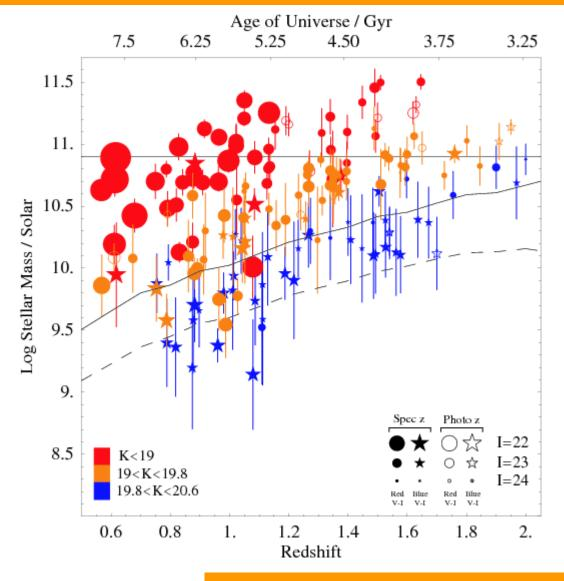
- For a long time simulations failed to produce disks with the observed scale lengths
- Insufficient resolution?
- Insufficient sub-grid physics (feedback)
- Weil et al.
- Sales et al.
- Governato et al 20004, 2007
- Zavala et al 2008

Forming realistic disks in CDM

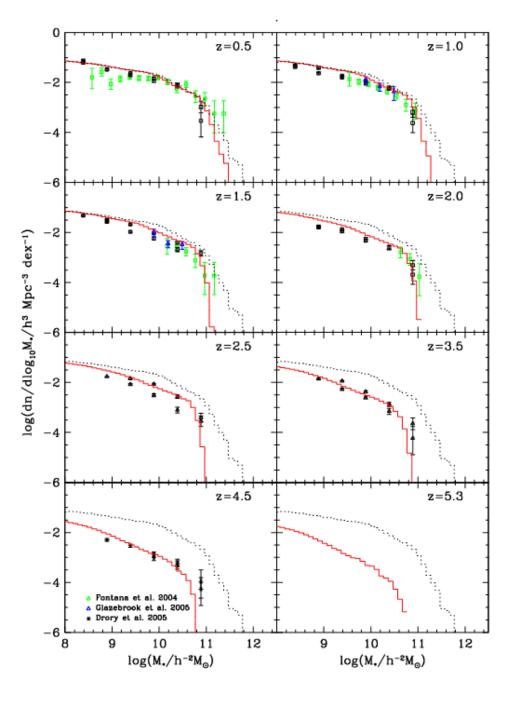


Zavala et al. 2008

Massive galaxies at z>0



Gemini Deep Deep Survey Glazebrook et al. 2004



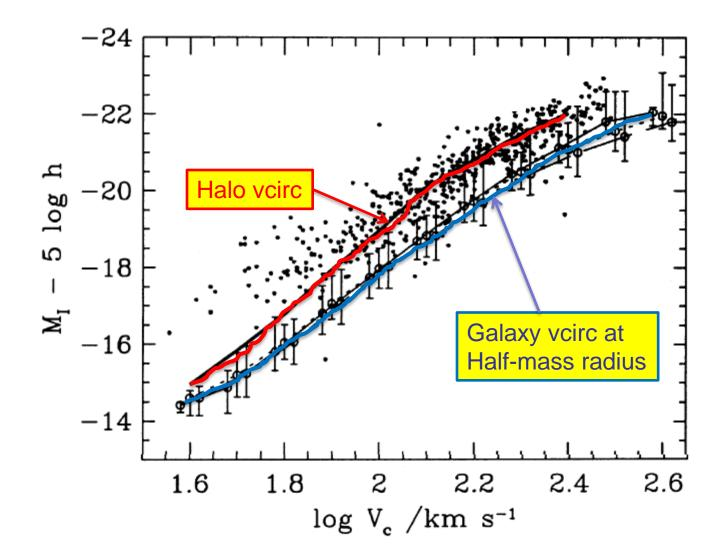
Evolution of the stellar mass function

Interpretation relies on choice of IMF

Do analyses take into account scatter in M/L?

Bower et al. 2006

The Tully-Fisher relation



Summary

I will end with a quotation from Fred Hoyle's book *Galaxies*, *Nuclei and Quasars*, published in 1966:

'It is not too much to say that the understanding of why there are these different kinds of galaxy, of how galaxies originate, constitutes the biggest problem in presentday astronomy. The properties of the individual stars that make up the galaxies form the classical study of astrophysics, while the phenomena of galaxy formation touches on cosmology. In fact, the study of galaxies forms a bridge between conventional astronomy and astrophysics on the one hand, and cosmology on the other.'

This remains as true today as it was nearly fourty years ago.

Efstathiou 2003